

nanoStream Live Video Encoder

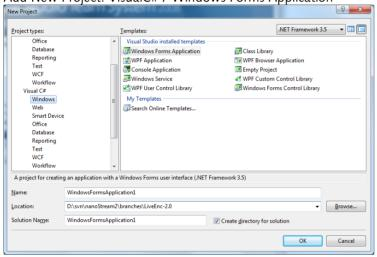
DOCUMENTATION - CONFIDENTIAL INFORMATION -

nanoStream Documentation - Live Video Encoding & Streaming

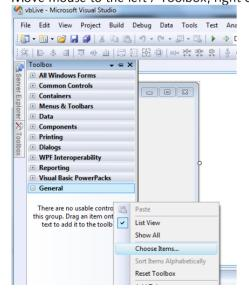
nanoStream / VisualC#

for VisualStudio 2008

Add New Project: VisualC# / Windows Forms Application



Move mouse to the left / Toolbox, right click and select "Choose Items..."



Our Products and Services

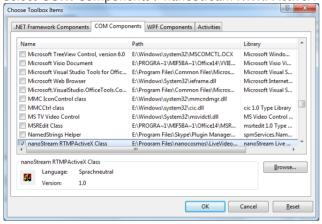


nanoStream Live Video Encoder

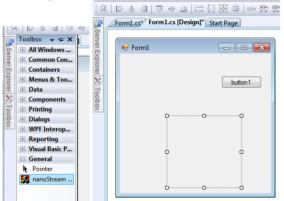
DOCUMENTATION - CONFIDENTIAL INFORMATION -

nanoStream Documentation - Live Video Encoding & Streaming

Select COM Components / nanoStream RTMPActiveX Class



Drag the "nanoStream" Object Icon from the Toolbox onto your Form, and drag a Button onto your Form



Double Click the "Button" to add source code:

```
private void button1_Click(object sender, EventArgs e)
{
    axRTMPActiveX1.InitEncoder();
    axRTMPActiveX1.StartPreview();
}
```

Run the application and press the button.

You should see a video image from your default camera.



nanoStream Live Video Encoder

DOCUMENTATION - CONFIDENTIAL INFORMATION -

nanoStream Documentation - Live Video Encoding & Streaming



Additional Options

Video Device

axRTMPActiveX1.VideoSource = 0; // may be 1,2,... dependent on your devices

See the LiveVideoEncoder-Plugin-Interface.pdf for further information.